Solenoid Valve



960WA44 shown

- 1/8" through 3" Valve Sizes
- 2-Way Single Seat or 3-Way
- Piston Pilot Operated
- Threaded Ends

The Trerice **960 Series Solenoid Valve** is particularly suited for use with electric contact controllers. This packless, self-contained valve is designed to operate on a minimum of current and can be used for air, steam, water, oil other liquids that are not corrosive to brass. The valve is opened and closed by a balancing piston and is controlled by a small pilot valve. The Series 960 should always be mounted to a horizontal pipeline with the coil in an upright position.

For optimal performance, the service conditions of the application must be considered when selecting a solenoid valve. Improper application may cause failure of the valve, resulting in possible personal injury or property damage.

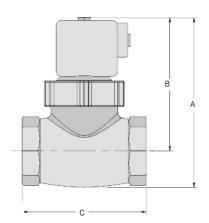
How to Order

Please order using the Item Number listed.

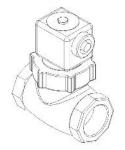
Specifications

| Model | Туре | Coil | Service | Minimum △ P | Maximum Temperature | ltem Number | Pipe Size | Cv | Approximate Shipping Weight |
|-------|-------------------|----------------|--------------------------------|----------------|------------------------|----------------|-----------|------|--------------------------------|
| 960WB | General service, | 120 Vac/60 Hz, | Water, air, | 5 PSI | 220°F | 960WB44 | 3/8 NPT | 2.9 | 3.0 lbs [1.36 kg] |
| | fail-closed, | 3/8 - 2 NPT: | oil (<400 SSU), | | (104°C) | 960WB55 | 1/2 NPT | 3.6 | 3.0 lbs [1.36 kg] |
| | bronze body, | NEMA 4X | 125 PSI max. | | | 960WB66 | 3/4 NPT | 6.8 | 4.0 lbs [1.82 kg] |
| | Viton seat screw | 21/2 - 3 NPT: | | | | 960WB77 | 1 NPT | 11.5 | 5.0 lbs [2.27 kg] |
| | | NEMA 1 | | | | 960WB88 | 11/4 NPT | 18 | 7.0 lbs [3.18 kg] |
| | | | | | | 960WB99 | 11/2 NPT | 26 | 9.0 lbs [4.09 kg] |
| | | | | | | 960WB10 | 2 NPT | 48 | 14 lbs [6.36 kg] |
| | | | | | | 960WB11 | 21/2 NPT | 75 | 22 lbs [10.0 kg] |
| | | | | | | 960WB13 | 3 NPT | 100 | 35 lbs [15.9 kg] |
| 960SB | High temperature, | 120 Vac/60 Hz, | Steam, | 5 PSI | 356°F | 960SB44 | 3/8 NPT | 2.9 | 3.0 lbs [1.36 kg] |
| | fail-closed, | 3/8 - 2 NPT: | water, air, | | (180°C) | 960SB55 | 1/2 NPT | 3.6 | 3.0 lbs [1.36 kg] |
| | bronze body, | NEMA 4X | oil (<400 SSU), | | | 960SB66 | 3/4 NPT | 6.8 | 4.0 lbs [1.82 kg] |
| | Teflon seat screw | 21/2 - 3 NPT: | 125 PSI max. | | | 960SB77 | 1 NPT | 11.5 | 5.0 lbs [2.27 kg] |
| | | NEMA 1 | | | | 960SB88 | 11/4 NPT | 18 | 7.0 lbs [3.18 kg] |
| | | | | | | 960SB99 | 11/2 NPT | 26 | 9.0 lbs [4.09 kg] |
| | | | | | | 960SB10 | 2 NPT | 48 | 14 lbs [6.36 kg] |
| | | | | | | 960SB11 | 21/2 NPT | 75 | 22 lbs [10.0 kg] |
| | | | | | | 960SB13 | 3 NPT | 100 | 35 lbs [15.9 kg] |
| 960WA | General service, | 120 Vac/60 Hz, | Water, air, | 10 PSI | 300°F | 960WA44 | 3/8 NPT | 2.9 | 4.0 lbs [1.82 kg] |
| | fail-open, | NEMA 1 | oil (<400 SSU), | | (149°C) | 960WA55 | 1/2 NPT | 3.6 | 4.0 lbs [1.82 kg] |
| | bronze body, | | 300 PSI max. | | | 960WA66 | 3/4 NPT | 6.8 | 5.0 lbs [2.27 kg] |
| | Teflon seat screw | | | | | 960WA77 | 1 NPT | 11.5 | 6.0 lbs [2.73 kg] |
| | | | | | | 960WA88 | 11/4 NPT | 18 | 8.0 lbs [3.64 kg] |
| | | | | | | 960WA99 | 11/2 NPT | 26 | 10 lbs [4.55 kg] |
| | | | | | | 960WA10 | 2 NPT | 48 | 15 lbs [6.82 kg] |
| | | | | | | 960WA11 | 21/2 NPT | 75 | 22 lbs [10.0 kg] |
| | | | | | | 960WA13 | 3 NPT | 100 | 35 lbs [15.9 kg] |
| 960SA | High temperature, | 120 Vac/60 Hz, | Steam, | 5 PSI | 450°F | 960SA44 | 3/8 NPT | 2.9 | 4.0 lbs [1.82 kg] |
| | fail-open, | NEMA 1 | water, air, | | (232°C) | 960SA55 | 1/2 NPT | 3.6 | 4.0 lbs [1.82 kg] |
| | bronze body, | | oil (<400 SSU), | | | 960SA66 | 3/4 NPT | 6.8 | 5.0 lbs [2.27 kg] |
| | Teflon seat screw | | 150 PSI max. | | | 960SA77 | 1 NPT | 11.5 | 6.0 lbs [2.73 kg] |
| | | | | | | 960SA88 | 11/4 NPT | 18 | 8.0 lbs [3.64 kg] |
| | | | | | | 960SA99 | 11/2 NPT | 26 | 10 lbs [4.55 kg] |
| | | | | | | 960SA10 | 2 NPT | 48 | 15 lbs [6.82 kg] |
| | | | | | | 960SA11 | 21/2 NPT | 75 | 22 lbs [10.0 kg] |
| | | | | | | 960SA13 | 3 NPT | 100 | 35 lbs [15.9 kg] |
| 960WU | General service, | 120 Vac/60 Hz, | Water, air, | N/A | 180°F | 960WU1Z | 1/8 NPT | .12 | 1.5 lbs [0.68 kg] |
| | 3-way, brass body | NEMA 1 | oil (<300 SSU), 50 PSI max. | | (82°C) | 960WU3Z | 1/4 NPT | .12 | 2.0 lbs [0.91 kg] |

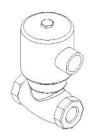
960 Series



STYLE "S"



STYLE "R"



STYLE "T"



| Item | | A | | В | | C | | |
|---------|-------|-------|-----|------|-----|------|-----|--|
| Number | Style | in. | mm | in. | mm | in. | mm | |
| 960WB44 | S | 5.12 | 130 | 4.25 | 108 | 2.75 | 70 | |
| 960WB55 | S | 5.12 | 130 | 4.25 | 108 | 2.75 | 70 | |
| 960WB66 | S | 5.50 | 140 | 4.50 | 114 | 3.25 | 83 | |
| 960WB77 | S | 5.75 | 146 | 4.56 | 116 | 3.81 | 97 | |
| 960WB88 | S | 6.50 | 165 | 5.06 | 129 | 4.25 | 108 | |
| 960WB99 | S | 7.06 | 179 | 5.38 | 137 | 4.88 | 124 | |
| 960WB10 | S | 8.00 | 203 | 5.88 | 149 | 5.88 | 149 | |
| 960WB11 | R | 9.81 | 249 | 7.94 | 202 | 7.00 | 178 | |
| 960WB13 | R | 10.88 | 276 | 8.06 | 205 | 8.25 | 210 | |
| | | | | | | | | |
| 960SB44 | S | 5.12 | 130 | 4.25 | 108 | 2.75 | 70 | |
| 960SB55 | S | 5.12 | 130 | 4.25 | 108 | 2.75 | 70 | |
| 960SB66 | S | 5.50 | 140 | 4.50 | 114 | 3.25 | 83 | |
| 960SB77 | S | 5.75 | 146 | 4.56 | 116 | 3.81 | 97 | |
| 960SB88 | S | 6.50 | 165 | 5.06 | 129 | 4.25 | 108 | |
| 960SB99 | S | 7.06 | 179 | 5.38 | 137 | 4.88 | 124 | |
| 960SB10 | S | 8.00 | 203 | 5.88 | 149 | 5.88 | 149 | |
| 960SB11 | R | 9.81 | 249 | 7.94 | 202 | 7.00 | 178 | |
| 960SB13 | R | 10.88 | 276 | 8.06 | 205 | 8.25 | 210 | |
| | | | | | | | | |
| 960WA44 | R | 7.44 | 189 | 6.56 | 167 | 2.75 | 70 | |
| 960WA55 | R | 7.44 | 189 | 6.56 | 167 | 2.75 | 70 | |
| 960WA66 | R | 7.88 | 200 | 6.88 | 175 | 3.25 | 83 | |
| 960WA77 | R | 8.12 | 206 | 6.94 | 176 | 3.81 | 97 | |
| 960WA88 | R | 8.69 | 221 | 7.31 | 186 | 4.25 | 108 | |
| 960WA99 | R | 9.44 | 240 | 7.75 | 197 | 4.88 | 124 | |
| 960WA10 | R | 10.56 | 268 | 8.44 | 214 | 5.88 | 149 | |
| 960WA11 | R | 10.81 | 275 | 8.38 | 213 | 7.00 | 178 | |
| 960WA13 | R | 11.56 | 294 | 8.56 | 217 | 8.25 | 210 | |
| | | | | | | | | |
| 960SA44 | R | 7.44 | 189 | 6.56 | 167 | 2.75 | 70 | |
| 960SA55 | R | 7.44 | 189 | 6.56 | 167 | 2.75 | 70 | |
| 960SA66 | R | 7.88 | 200 | 6.88 | 175 | 3.25 | 83 | |
| 960SA77 | R | 8.12 | 206 | 6.94 | 176 | 3.81 | 97 | |
| 960SA88 | R | 8.69 | 221 | 7.31 | 186 | 4.25 | 108 | |
| 960SA99 | R | 9.44 | 240 | 7.75 | 197 | 4.88 | 124 | |
| 960SA10 | R | 10.56 | 268 | 8.44 | 214 | 5.88 | 149 | |
| 960SA11 | R | 10.81 | 275 | 8.38 | 213 | 7.00 | 178 | |
| 960SA13 | R | 11.56 | 294 | 8.56 | 217 | 8.25 | 210 | |
| | | | | | | | | |
| 960WU1Z | T | 3.16 | 80 | 2.19 | 56 | 1.19 | 30 | |
| 960WU3Z | T | 3.16 | 80 | 2.19 | 56 | 1.19 | 30 | |